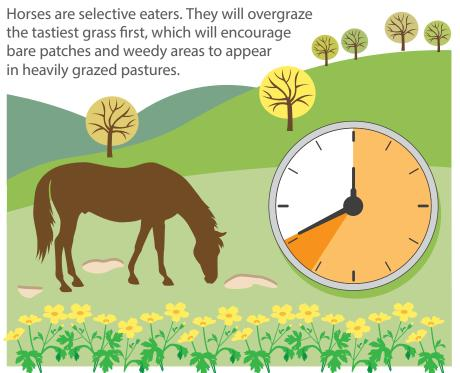
# Horse pasture management tips

Horses that have 24/7 access to pasture spend 60-70% of their time grazing.



**Stocking rates vary by:** 

Region • Time of year • Pasture quality
If pastures are poor, a much larger area
will be required.

When turned out on lush grass, each horse requires 1-2 acres of pasture.

Check with your local feed store or extension office for the best seeding and fertilization schedule in your area.

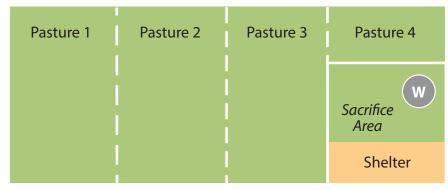
Chain harrow the fields in spring and fall to spread manure, dead grass, and even out rough areas.

Mow fields before weeds go to seed to keep undesirable plants from spreading. Mowing also evens out pasture grasses and stimulates growth.

## **Options for limited space**

#### Create a sacrifice area.

Utilize your sacrifice area to protect pastures during wet weather when hoof traffic can damage turf, or when pastures need a rest from grazing.



W - water

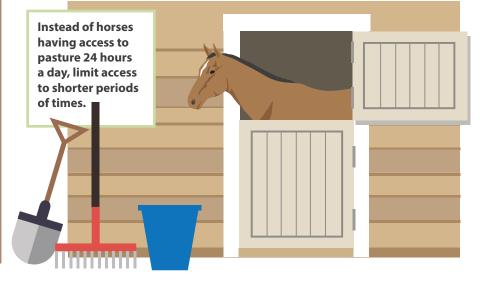
### **Practice limited turnout**

Time spent in limited turnout can be affected by stocking rates, weather conditions, or time of year.









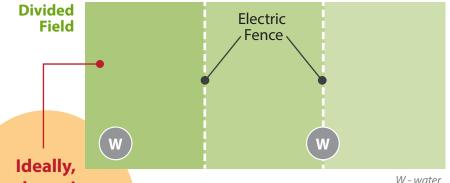
#### Set up a rotational grazing system.

Rotational grazing helps eliminate selective grazing, maintains good grass, and minimizes weeds.

#### Divide your grazing area into smaller sections.

Allow horses to graze a section until it is between 2 to 4 inches tall.

Rotate the horses to the next section. Allow grass in first section to regrow to between 4 and 8 inches tall.



each section should be big enough to sustain grazing for 4 to 7 days.

Be flexible with your schedule. You will need to test which strategies work best for the number of horses you have, your land and the time of year.



Elevate® provides highly digestible, natural vitamin E, which is essential for horses that do not spend substantial time grazing on lush grass pasture.



info@KPPusa.com KPPusa.com 859-873-2974

Copyright © 2016 Kentucky Performance Products, LLC. All rights reserved.